1	0/	1	4/	2	0	1	9
---	----	---	----	---	---	---	---

Print Form(s) Get PDF File Print Forms (Data)

	Institution Information
nstitution: Lakeland Comm	unity College (203599) User ID: E2035991
	Registration
 Required fields are 	e indicated with asterisks (*).
Lakeland Community	College (203599)
First Name*	SCOTT
Last Name*	BARLOW
Title*	Athletic Director
Address 1*	LAKELAND COMMUNITY COLLEGE
Address 2	7700 CLOCKTOWER DRIVE
City*	KIRTLAND
State*	OH
Zip*	44094 -
Phone *	440 - 525 - 7350
Extension	
Fax	440 - 525 - 7636
E-mail Address*	sbarlow@lakelandcc.edu
Confirm E-mail Address*	
Comment	* Please use this box if you would like to provide additional contact information such as a cell phone number or the best time to reach you if there are questions about your survey. Also, if the person listed above is not the person who enters the data, please provide the name and contact information for the person who enters the data. This information is for the survey help desk staff only. It will not be seen by the public.

e

÷.

Identification

• Please enter/review all applicable information. Required fields are indicated with asterisks (*).

Gene	ral	Info	rma	tion

Institution Name	Lakeland Community College
Address 1*	7700 Clocktower Drive
Address 2	
City *	Kirtland
State *	ОН
ZIP Code *	44094 -
Telephone *	440 - 525 - 7000 Ext.

Athletic Department

Athletic Director Name*	Scott Barlow
Address 1*	7700 CLOCKTOWER DR
Address 2	
City*	KIRTLAND
State*	ОН
ZIP Code*	44094 -
Telephone *	440 - 525 - 7350 Ext.

Chief Administrative Officer

Chief Administrative Officer's Name*	Morris W. Beverage, Jr.
Title*	President
Telephone *	440 - 525 - 7100 Ext.
Fax	
E-mail Address*	mbeverage@lakelandcc.edu

https://surveys.ope.ed.gov/athletics/DataForms.aspx?756e697449643d3230333539392673757276657949643d31267573657249643d453230333539... 2/3

EF	IDA General								
	signated Reporting te: The reporting p		months. The date	s foi	r the reporting year	should be consi	stent from y	ear to year.	
Be	gins: (MM/DD)	07/01 /2018	Ends: (MM/DD)		06/30 /2019				
sh		d unless they we			s below were reporte y to IPEDS. If the nu				
				١	Number	Percent			
	Male full-time undergraduates			570		49 %	į		
F	Female full-time und	dergraduates			596	51 %			
	fotal full-time under	graduates			1166	100 %			
At	hletic Sanctioning E	Body for the desi	gnated reporting	/ear	(select one): *				
0	NCAA Division I-I	FBS		0	NAIA Division I				
0	NCAA Division I-I	FCS		0	NAIA Division II				
0	NCAA Division I	without football		0	NJCAA Division I				
Ο	NCAA Division II	with football		Θ	NJCAA Division II				
0	NCAA Division II	without football		0	NJCAA Division II	i			
0	NCAA Division III	with football		0	NCCAA Division I				
0	NCAA Division III	without football		0	NCCAA Division II				
0	CCCAA			0	NWAC				
0	Independent			0	USCAA				
0	Other								
Otł	ner Description:								
Up	date Status								
Da	te Completed	9/2	20/2019						
Up	date Status	Up	dated						
	Print Form(s)	Get P	DF File		Go Back				

× .

·			
200	Print	Form	(s)

Get PDF File

Print Forms (Data)

Go Back

Equity in Athletics 2019

Institution: Lakeland Community College (203599)

User ID: E2035991

Screening Questions

Please answer these questions carefully as your responses will determine which subsequent data entry screens are appropriate for your institution.

1. How will you report Operating (Game-day) Expenses?


By Team

O Per Participant

2. Select the type of varsity sports teams at your institution.

- Men's Teams
- Women's Teams
- Coed Teams

3. Do any of your teams have assistant coaches?



If you save the data on this screen, then return to the screen to make changes, note the following:

If you select an additional type of team remember to include associated data for that type of team on subsequent screens;
 If you delete a type of team but have already entered associated data on other screens, all associated data for that type of team will be deleted from subsequent screens. However, because the survey system has to recalculate the totals, you must re-save every screen.

Sports Selection - Men's and Women's Teams

Select the varsity sports teams at your institution.

Sport	Men's	Women's	Sport	Men's	Women's
Archery			Badminton		
Baseball			Basketball	\checkmark	
Beach Volleyball			Bowling		
Cross Country			Diving		
Equestrian			Fencing		
Field Hockey			Football		
Golf			Gymnastics		
Ice Hockey			Lacrosse		
Rifle			Rodeo		
Rowing			Sailing		
Skiing			Soccer		\checkmark
Softball		\checkmark	Squash		
Swimming			Swimming and Diving (combined)		
Synchronized Swimming			Table Tennis		
Team Handball			Tennis		
Track and Field (Indoor)			Track and Field (Outdoor)		
Track and Field and Cross Country (combined)			Volleyball		\checkmark
Water Polo			Weight Lifting		
Wrestling			Other Sports (Specify sports in the caveat box.)*		

CAVEAT

The caveat on this screen is for internal use and does not appear on the EADA Dissemination Website (public site). If you want information to appear on the public site, enter it on the Athletic Participation screen.



* If you indicated in the caveat box that your other sports are Dancing and/or Cheerleading, please specify in the caveat box that these are competitive varsity teams (i.e., not pep squads).

If you save the data on this screen, then return to the screen to make changes, note the following:

1) If you select an additional team remember to include associated data for that sport on subsequent screens;

2) If you delete a sport but have already entered associated data on other screens, all associated data for that sport will be deleted from subsequent screens. However, because the survey system has to recalculate the totals, you must re-save every screen.

Athletics Participation - Men's and Women's Teams

Enter the number of participants as of the day of the first scheduled contest.

Varsity Teams	Men's Teams	Women's Teams
Baseball	24	
Basketball	15	10
Golf	3	
Soccer	18	16
Softball		14
Volleyball		8
Total Participants Men's and Women's Teams	60	48
Unduplicated Count of Participants (This is a head count. If an individual participates on more than one team, count that individual only once on this line.)	60	48

CAVEAT

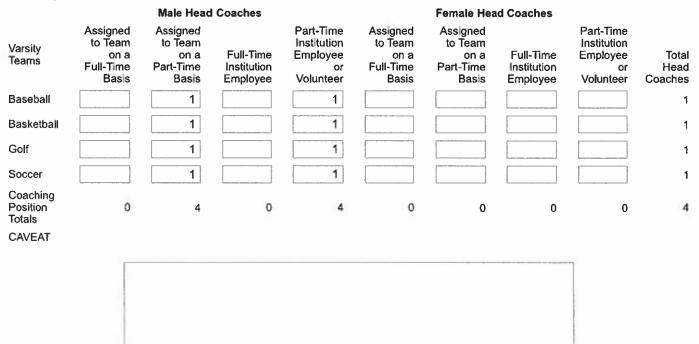
(For each men's or women's team that includes opposite sex participants, specify the number of male and the number of female students on that team in this caveat box. This does not apply for coed teams. Additionally, provide any other clarifying information here.)



If you save the data on this screen, then return to the screen to make changes, please note you must re-save every screen because the survey system has to recalculate the totals.

Head Coaches - Men's Teams

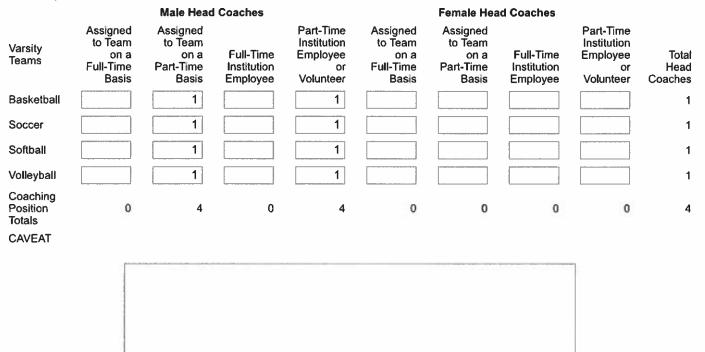
- For each men's team, indicate whether the head coach is male or female, was assigned to the team on a full-time or part-time basis, and whether the coach was employed by the institution on a full-time basis or on a part-time or volunteer basis, by entering a 1 in the appropriate field.
- The Swimming and Diving (combined) fields allow up to 2 head coaches. The Track and Field and Cross Country (combined) fields allow up to 3.



5/16

Head Coaches - Women's Teams

- For each women's team, indicate whether the head coach is male or female, was assigned to the team on a full-time or part-time basis, and whether the coach was employed by the institution on a full-time basis or on a part-time or volunteer basis, by entering a 1 in the appropriate field.
- The Swimming and Diving (combined) fields allow up to 2 head coaches. The Track and Field and Cross Country (combined) fields allow up to 3.



. _

. . .

. _

Head Coaches' Salaries - Men's and Women's Teams

Enter only salaries and bonuses that your institution pays head coaches as compensation for coaching. Do not include benefits on this screen.

Do not include volunteer coaches in calculating the average salary and the Full-Time Equivalent (FTE) Total. For help calculating the FTE total click on the Instructions link on this screen.

	Men's leams	women's leams
Average Annual Institutional Salary per Head Coaching Position (for coaching duties only)	10,541	10,128
Number of Head Coaching Positions Used to Calculate the Average	4	4
Number of Volunteer Head Coaching Positions (Do not include these coaches in your salary or FTE calculations.)	0	0
Average Annual Institutional Salary per Fult-time equivatent (FTE)	38,331	37,862
Sum of Full-Time Equivalent (FTE) Positions Used to Calculate the Average	1.10	1.07
CAVEAT		

7/16

Assistant Coaches - Men's Teams

For each men's team, indicate whether the assistant coach is male or female, was assigned to the team on a full-time or part-time basis, and whether the coach was employed by the institution on a full-time basis or on a part-time or volunteer basis, by entering a 1 in the appropriate field.

		Male Assista	int Coaches			Female Assis	tant Coaches		
Varsity Teams	Assigned to Team on a Full-Time Basis	Assigned to Team on a Part-Time Basis	Full-Time Institution Employee	Part-Time Institution Employee or Volunteer	Assigned to Team on a Full-Time Basis	Assigned to Team on a Part-Time Basis	Full-Time Institution Employee	Part-Time Institution Employee or Volunteer	Total Assistant Coaches
Baseball		1		1					1
Basketball		2		2					2
Golf		0		0					0
Soccer		3		3					3
Coaching Position Totals	0	6	0	6	0	0	0	0	6
CAVEAT									
	[1	

User ID: E2035991

Institution: Lakeland Community College (203599)

Assistant Coaches - Women's Teams

For each women's team, indicate whether the assistant coach is male or female, was assigned to the team on a full-time or parttime basis, and whether the coach was employed by the institution on a full-time basis or on a part-time or volunteer basis, by entering a 1 in the appropriate field.

		Male Assista	Int Coaches			Female Assis	tant Coaches		
Varsity Teams	Assigned to Team on a Full-Time Basis	Assigned to Team on a Part-Time Basis	Full-Time Institution Employee	Part-Time Institution Employee or Volunteer	Assigned to Team on a Full-Time Basis	Assigned to Team on a Part-Time Basis	Full-Time Institution Employee	Part-Time Institution Employee or Volunteer	Total Assistant Coaches
Basketball						2		2	2
Soccer						1		1	1
Softball						2		2	2
Volleyball		1		1					1
Coaching Position Totals	0	1	0	1	0	5	0	5	6
CAVEAT									
								1	

https://surveys.ope.ed.gov/athletics/DataForms.aspx?747970653d64617461267264743d31302f31342f3230313920353a34303a333520504d

9/16

Assistant Coaches' Salaries - Men's and Women's Teams

Enter only salaries and bonuses that your institution pays assistant coaches as compensation for coaching. Do not include benefits on this screen.

Do not include volunteer coaches in calculating the average salary and the Full-Time Equivalent (FTE) Total. For help calculating the FTE total click on the Instructions link on this screen.

	Men's Teams	Women's Teams
Average Annual Institutional Salary per Assistant Coaching Position (for coaching duties only)	2,625	2,976
Number of Assistant Coaching Positions Used to Calculate the Average	6	5
Number of Volunteer Assistant Coaching Positions (Do not include these coaches in your salary or FTE calculations.)	0	1
Average Annual Institutional Salary per Full-time equivalent (FTE)	35,795	35,429
Sum of Full-Time Equivalent (FTE) Positions Used to Calculate the Average	• 0.44	• 0.42
CAVEAT		

Athletically Related Student Aid - Men's and Women's Teams

Athletically related student aid is any scholarship, grant, or other form of financial assistance, offered by an institution, the terms of which require the recipient to participate in a program of intercollegiate athletics at the institution. Other student aid, of which a student-athlete simply happens to be the recipient, is not athletically related student aid. If you do not have any aid to report, enter a 0.

	Men's Teams	Women's Teams	Total
Amount of Aid	53,271	75,328	128,599
Ratio (percent)	41	59	100%
CAVEAT			
[

Recruiting Expenses - Men's and Women's Teams

Recruiting expenses are all expenses an institution incurs attributable to recruiting activities. This includes, but is not limited to, expenses for lodging, meals, telephone use, and transportation (including vehicles used for recruiting purposes) for both recruits and personnel engaged in recruiting, and other expenses for official and unofficial visits, and all other expenses related to recruiting. If you do not have any recruiting expenses to report, enter a 0.

	Men's Teams	Women's Teams	Total
Total	0	7	7
CAVEAT			

Operating (Game-Day) Expenses - Men's and Women's Teams by Team

Operating expenses are all expenses an institution incurs attributable to home, away, and neutral-site intercollegiate athletic contests (commonly known as "game-day expenses"), for (A) Lodging, meals, transportation, uniforms, and equipment for coaches, team members, support staff (including, but not limited to team managers and trainers), and others; and (B) Officials.

For a sport with a men's team and a women's team that have a combined budget, click <u>here</u> for special instructions. Report actual numbers, not budgeted or estimated numbers. Please do not round beyond the next dollar.

		Men's Teams			Women's Tean	ns	
Varsity Teams	Participants	Operating Expenses per Participant	By Team	Participants	Operating Expenses per Participant	By Team	Total Operating Expenses
Basketball	15	3,566	53,497	10	3,149	31,487	84,984
Baseball	24	2,895	69,472				69,472
Golf	3	2,448	7,344				7,344
Soccer	18	2,036	36,639	16	1,872	29,953	66,592
Softball				14	2,479	34,699	34,699
Volleyball				8	3,331	26,644	26,644
Total Operating Expenses Men's and Women's Teams CAVEAT	60		166,952	48		122,783	289,735



Note: This screen is for game-day expenses only.

Print Forms (Data)

Total Expenses - Men's and Women's Teams

Enter all expenses attributable to intercollegiate athletic activities. This includes appearance guarantees and options, athletically related student aid, contract services, equipment, fundraising activities, operating expenses, promotional activities, recruiting expenses, salaries and benefits, supplies, travel, and any other expenses attributable to intercollegiate athletic activities.

Report actual numbers, not budgeted or estimated numbers. Please do not round beyond the next dollar.

Varsity Teams	Men's Teams	Women's Teams	Total
Basketball	82,985	69,766	152,751
Baseball	108,937		108,937
Golf	17,597		17,597
Soccer	86,204	62,674	148,878
Softball	[77,866	77,866
Volleyball	:	52,098	52,098
Total Expenses of all Sports, Except Football and Basketball, Combined	212,738	192,638	405,376
Total Expenses Men's and Women's Teams	295,723	262,404	558,127
Not Allocated by Gender/Sport (Expenses not attributable to a particular sport or sports)			314,407
Grand Total Expenses			872,534
CAVEAT			

Total Revenues - Men's and Women's Teams

Your total revenues must cover your total expenses.

Enter all revenues attributable to intercollegiate athletic activities. This includes revenues from appearance guarantees and options, an athletic conference, tournament or bowl games, concessions, contributions from alumni and others, institutional support, program advertising and sales, radio and television, royalties, signage and other sponsorships, sport camps, state or other government support, student activity fees, ticket and luxury box sales, and any other revenues attributable to intercollegiate athletic activities.

Report actual numbers, not budgeted or estimated numbers. Please do not round beyond the next dollar.

Varsity Teams	Men's Teams	Women's Teams	Total
Basketball	82,985	69,766	152,751
Baseball	108,937		108,937
Golf	17,597		17,597
Soccer	86,204	62,674	148,878
Softball		77,866	77,866
Volleyball		52,098	52,098
Total Revenues of all Sports, Except Football and Basketball, Combined	212,738	192,638	405,376
Total Revenues Men's and Women's Teams	295,723	262,404	558,127
Not Allocated by Gender/Sport (Revenues not attributable to a particular sport or sports)			314,407
Grand Total for all Teams (includes by team and not allocated by gender/sport)			872,534
CAVEAT			

https://surveys.ope.ed.gov/athletics/DataForms.aspx?747970653d64617461267264743d31302f31342f3230313920353a34303a333520504d 14/16

Print Forms (Data)

Institution: Lakeland Community College (203599)

Summary - Men's and Women's Teams

Your Grand Total Revenues must be equal to or greater than your Grand Total Expenses or you will not be able to lock your survey.

		Men's Teams	Women's Teams	Total
1	Total of Head Coaches' Salaries	42,164	40,512	82,676
2	Total of Assistant Coaches' Salaries	15,750	14,880	30,630
3	Total Salaries (Lines 1+2)	57,914	55,392	113,306
4	Athletically Related Student Aid	53,271	75,328	128,599
5	Recruiting Expenses	0	7	7
6	Operating (Game-Day) Expenses	166,952	122,783	289,735
7	Summary of Subset Expenses (Lines 3+4+5+6)	278,137	253,510	531,647
8	Total Expenses for Teams	295,723	262,404	558,127
9	Total Expenses for Teams Minus Subset Expenses (Line 8 - Line 7)	17,586	8,894	26,480
10	Not Allocated Expenses			314,407
11	Grand Total Expenses (Lines 8+10)			872,534
12	Total Revenues for Teams	295,723	262,404	558,127
13	Not Allocated Revenues			314,407
14	Grand Total Revenues (Lines 12+13)			872,534
15	Total Revenues for Teams minus Total Expenses for Teams (Line 12- Line 8)	0	0	0
16	Grand Total Revenues Minus Grand Total Expenses (Line 14- Line 11)			0

To return to a data entry screen, click on the link in the Navigation Menu.

To proceed to the Supplemental Information screen, click on the link in the Navigation Menu or click on the "Next" button on this screen.

Print Forms (Data)

User ID: E2035991

Institution: Lakeland Community College (203599)

Supplemental Information (optional)

This screen may be used to help the reader better understand the data you have provided, or to help a prospective student-athlete make an informed choice of an athletics program.

This information will be viewable on the EADA public website. Please do not include the names of individuals or write messages to the help desk.

To explain specific data entered on a previous screen, please use the caveat box on that screen.

Equity in Athletics Disclosure Act Completion Certificate

Equity in Athletics Disclosure Act (EADA) data for

Lakeland Community College 203599

were completed and locked on October 14, 2019.

Thank you for your participation in the 2019 data collection.

This certificate was prepared on October 14, 2019.